ELEMENT 2NS D/ID LED

HOUSING

TO BE FORMED FROM 6063T5 ALLOY FINISH: BAKED WHITE ENAMEL (STANDARD) ALL STEEL PARTS ARE PHOSPHATE TREATED FOR CORROSION RESISTANCE BEFORE PAINT PROCEDURE, THEN BAKED WITH SUPERIOR ADHESION FOR DURABILITY

LED MODULES

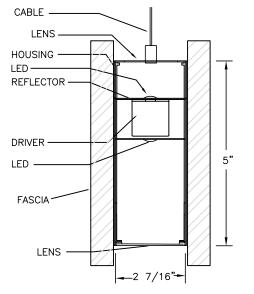
HIGHER EFFICACY UP TO 170 LPW WITH SERVICE LIFE GREATER THAN 60000(L70) HIGH COLOR RENDITION AND EXCELLENT COLOR CONSISTENCY COLOR OPTIONS AVAILABLE FROM 27K TO 40K .90 CRI LEDS AVAILABLE AS OPTIONAL

DRIVERS

CONSTANT CURRENT, CLASS 2 UNIVERSAL INPUT : 120-277VAC SOUND RATED A, 54V OUTPUT 0-10V DIMMING STANDARD . DALI, ECOSYSTEM AND DMX DRIVERS ALSO AVAILABLE

WOOD FASCIAS

THE PERFECT SIZED FASCIAS ARE MANUFACTURED OUT OF THE HIGHEST QUALITY SANDED/STAINED MATERIAL (CONSULT FACTORY). NATIONAL WILL WORK WITH THE ARCHITECT/LIGHTING CONSULTANT IN SOURCING THE DESIGNED MATERIAL AND FINISH AS SPECIFIED. OTHER MATERIALS, I.E METALLIC IS AVAILABLE UPON REQUEST



WOOD FASCIA

ORDERING KEY SERIES LUMENS/Ft (W/ft) SIZE COLOR TEMP MOUNTING 2' 3' 4' 6' 8' 2700K^{*} AC - CABLE FLEM 2NSD/ID 3000K P - STEM 1025(9.5) (DIRECT/ INDIRECT) LO LENGTH MO 1220(11.5) 24" 48" 4000K 5000K HO 1586(14.5) OTHER OTHER







REFLECTOR

TO BE FORMED FROM 20GA POST PAINTED ALUMINUM SHEET WITH INTEGRAL THERMAL PROPERTIES REQUIRED FOR LED/DIGITAL LIGHTING WITH 90% PLUS REFLECTIVITY

THE DIRECT LENS COMPONENT IS EXTRUDED OUT OF WHITE SATINE MATERIAL. STRAIGHT AND HOMOGENEOUS DIRECT DOWNLIGHTING IS A RESULT OF THE HIGHLY ENGINEERED AND TESTED PIGMENTED DIFFUSER. THE TOP INDIRECT TRANSLUCENT LENS SPREADS AND CONTROLS THE LIGHT ABOVE THE FIXTURE AND ACTS AS A DUST COVER

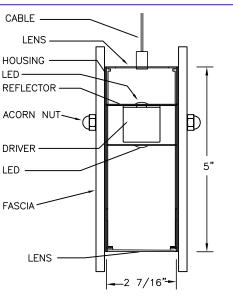
MOUNTING

CABLE MOUNT OR PENDANT MOUNT

PRODUCT DESCRIPTION

THE ELEMENT SERIES IS IDEAL FOR DIRECT OR DIRECT/INDIRECT APPLICATIONS IN OPEN OFFICE AREAS UTILIZING UNFINISHED AND OPEN CEILING SYSTEMS, THE ELEMENT SERIES WITH ITS WOOD FASCIAS(OR OPTICAL METALLIC) WORKS AS A PERFECT CREATIVE COMPLIMENT TO TODAY'S COMMUNAL WORKSPACES AND TECH ECOSYSTEMS. THE ELEMENT CAN BE RUN IN STRAIGHT LINES, RIGHT ANGLES, RECTANGLES AND A MYRIAD OF SHAPES. THE DIFFUSED REGRESSED LED LIGHT SOURCE WORKS SEAMLESSLY WITH THE NATURAL UNCLUTTERED WORK ENVIRONMENTS SO PREVALENT IN THE CREATIVE HUBS OF TODAY. THE ELEMENT IS THE PERFECT LITE SOURCE TO COMPLIMENT THE OTHER EQUIPMENT AND FURNISHINGS IN THE SPACE.





METAL FASCIA

VOLTAGE

120 V

277 V

lighting

facts

□ 277 V □ UNIVERSAL

NATIONAL 3E/LED SERIES USES ENGINE/STICK ORIGINAL EQUIPMENT (BY OSRAM, PHILIPS, SAMSUNG, ET AL) WHICH ARE RATED FOR APPROXIMATELY 100 LMWT. ARCHITECTURAL

LENSES PROVIDED WITH THE LUMINAIRES BY DESIGN EVEN THE BRIGHTNESS AND VISUAL

COMFORT AND MIGHT FRACTIONALLY LOWER LM/WT

MADE IN USA

OPTIONS

Hilume 1% -2WIRE

Hilume 5% LDE5

ALUM FASCIA

Hilume 1% -ECO-LDE

RoHS

COMPLIANT

TEM

DALI

DIM 0-10

TYPE:

PROJECT:


EVEN AND VISUALLY COMFORTABLE LED LIGHT DISTRIBUTION ACROSS PROFILE OF THE PRODUCT

50% ENERGY SAVINGS COMPARED TO LINEAR FLUORESCENT

SUSTAINABLE MATERIALS

ARRAY OF LUMEN **OPTIONS ALL** LM79/LM80 UL APPROVED

5 YEAR WARRANTY LED AND DRIVER



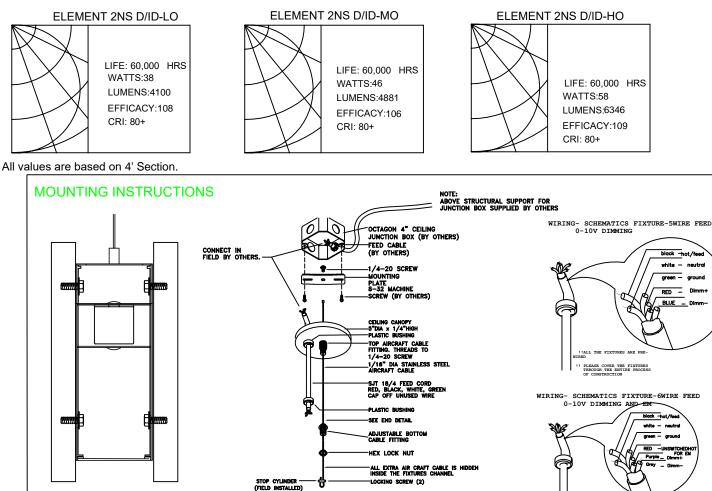
000 2000 3000 4000 5000 6000 7000 8000 9000 1000 COLOR TEMPERATURE KELVIN SCALE



NJ 973-751-1600 NY 212-751-1600 FAX 973-751-4931 WWW.NATLTG.COM

ELEMENT 2NS D/ID LED





CABLE MOUNTING ASSEMBLY

LIGHTING CONTROL SOLUTIONS

NOTE: ALL FACTORY ASSEMBLED AND PRE-WIRED.

- 1. DIMMMING (0-10V, DALI Or Lutron)
- 0-10V Dimming Driver used as standard.
- Continuous Dimming up to 10%.
- Dimming wires not provided unless specified
- Contact National for Dali or Lutron Control system

2. Occ/DAYLIGHT/Vacancy/Bi-Level

-Sensor-ready and compatible drivers provided. -Sensors can be field installed or could be installed in the fixtures

-Bi-level dimming and Motion sensors also available

3. Compatibility:

National fixtures are compatible with Lutron, Philips Actilume, Magnum, Wattstopper, Hubbell , Leviton , Hytronik , Daintree & Enlighted Control System



NATIONAL LIGHTING COMPANY, INC. 522 CORTLANDT ST. BELLEVILLE, NJ 07109 NJ 973-751-1600 NY 212-751-1600 FAX 973-751-4931 WWW.NATLTG.COM

CLOSEUP DETAIL

JOB NAME:	
CATALOG:	
TYPE:	

PLEASE COVER THE FIXTURES THROUGH THE ENTIRE PROCESS OF CONSTRUCTION